P-Series, Lightweight Hand Pumps



▼ Shown from top to bottom: **P-802**, **P-842**, **P-202**, **P-142**



- · Lightweight and compact design
- Durable glass-filled nylon reservoir and nylon encapsulated aluminium pump base for maximum corrosion resistance
- Two-speed operation reduces handle strokes by as much as 78% over single speed pumps
- Lower handle effort to minimize operator fatigue
- Integral 4-way valve on P-842 for operation of doubleacting cylinders
- Handle lock and lightweight construction for easy carrying
- Large oil capacities to power a wide range of cylinders or tools
- Non-conductive fiberglass handle for operator safety
- Internal pressure relief valve for overload protection.
- Cylinder-pump set SCR-254H used to support the construction while monitoring pressure and load with the gauge.



Usable Oil Capacity	Model Number	Rati	ng **	per S	troke	Max. Handle Effort	
(cm³)		1 st stage	2 nd stage	1 st stage	2 nd stage	(kg)	
327	P-141	-	700	-	0,90	32,7	
901	P-391	-	700	-	2,47	38,6	
327	P-142*	13	700	3,62	0,90	35,4	
901	P-202	13	700	3,62	0,90	28,6	
901	P-392*	13	700	11,26	2,47	42,2	
2540	P-802	27	700	39,33	2,47	43,1	
2540	P-842	27	700	39,33	2,47	43,1	
	(cm³) 327 901 327 901 901 2540	Capacity Number (cm³) P-141 327 P-141 901 P-391 327 P-142* 901 P-202 901 P-392* 2540 P-802	Capacity Number Ratial (b) (cm³) 1st stage 327 P-141 - 901 P-391 - 327 P-142* 13 901 P-202 13 901 P-392* 13 901 P-802 27 2540 P-842 27	Capacity Number Rating ** (bar) (cm³) 1st stage 2nd stage 327 P-141 - 700 901 P-391 - 700 327 P-142* 13 700 901 P-202 13 700 901 P-392* 13 700 2540 P-802 27 700 2540 P-842 27 700	Capacity Number Rating ** (bar) per S (cr (cm³) 1st stage 2nd stage 1st stage 327 P-141 - 700 - 901 P-391 - 700 - 327 P-142* 13 700 3,62 901 P-202 13 700 3,62 901 P-392* 13 700 11,26 2540 P-802 27 700 39,33 2540 P-842 27 700 39,33	Capacity Number Rating ** (bar) per Stroke (cm³) 1st stage 2nd stage 1st stage 2nd stage 327 P-141 - 700 - 0,90 901 P-391 - 700 - 2,47 327 P-142* 13 700 3,62 0,90 901 P-202 13 700 3,62 0,90 901 P-392* 13 700 11,26 2,47 2540 P-802 27 700 39,33 2,47 2540 P-842 27 700 39,33 2,47	Capacity Number Rating ** (bar) per Stroke (cm³) Handle Effort (cm³) 1st stage 2nd stage 2nd stage 2nd stage (kg) 327 P-141 - 700 - 0,90 32,7 901 P-391 - 700 - 2,47 38,6 327 P-142* 13 700 3,62 0,90 35,4 901 P-202 13 700 3,62 0,90 28,6 901 P-392* 13 700 11,26 2,47 42,2 2540 P-802 27 700 39,33 2,47 43,1 2540 P-842 27 700 39,33 2,47 43,1

Available as set, see note on next page.

* Contact Enerpac for applications where operating pressure is less than 10% of pressure rating.

Exclusively from Enerpac

Cylinder Matching Chart
For help in selecting the correct hand pump for your application, please refer to the Cylinder Matching Chart located in the 'Yellow Pages'.

Page: 242

Speed Chart
To determine how a specific pump will operate your cylinder, see the Pump-Cylinder Speed Chart in the 'Yellow Pages'.

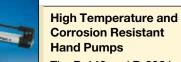
Page: 249



Tank Kits:

When a return-to-tank port is required, the Tank Kits provide a ⁷/₁₆"-20 UN port at the rear of the reservoir.

PC-20	Fits P-141, P-142
PC-25	Fits P-202, P-391, P-392



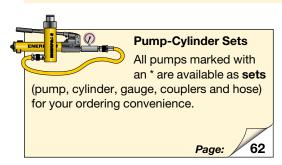
The **P-142** and **P-392** hand pumps are available with

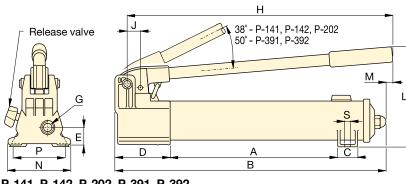
Viton® seals, stainless steel pistons and anodized aluminium reservoir for use in extreme environments.

Page:

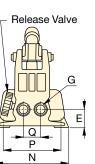
60

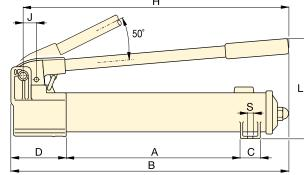
Lightweight Hand Pumps



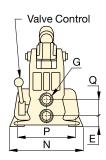


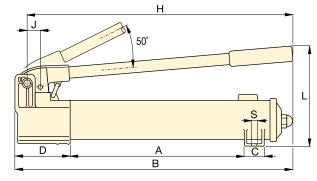
P-141, P-142, P-202, P-391, P-392





P-802





P-842

P **Series**



Reservoir Capacity:

327 - 2540 cm³

Flow at Rated Pressure:

0,90 - 2,47 cm³/stroke

Operating Pressure:

700 bar



Enerpac offers a complete line of high quality hydraulic hoses. To ensure the integrity of your system, specify only genuine Enerpac hydraulic hoses.

Page:

120



Gauges

Minimize the risk of overloading and ensure long, dependable service from your equipment. Refer to the

System Components section for a full range of gauges.

Page:



Foot Pump P-392FP

For handsfree operation the lightweight and robust P-392FP Foot Pump is the perfect choice.

Page:

Piston Stroke												Ā	Model Number			
(mm)	A	В	С	D	E	G	н	J	L	М	N	Р	Q	S	(kg)	Number
12,7	185	336	28	85	28	1/4"-18 NPTF	319	19	143	_	95	80	-	7	2,4	P-141
25,4	344	533	36	99	33	3/8"-18 NPTF	522	30	177	16	120	-	_	_	4,1	P-391
12,7	185	336	28	85	28	1/4"-18 NPTF	319	19	143	_	95	80	-	7	2,4	P-142*
12,7	344	509	36	85	28	1/4"-18 NPTF	400	19	144	16	95	_	-	_	3,4	P-202
25,4	344	533	36	99	33	3/8"-18 NPTF	522	30	177	16	120	-	-	_	4,1	P-392*
25,4	337	552	45	133	35	3/8"-18 NPTF	527	30	228	_	181	153	35	10	8,2	P-802
25,4	337	552	45	133	20	%"-18 NPTF	527	30	228	_	181	153	36	10	10,0	P-842

www.enerpac.com ENERPAC. 67